

Voter Registration Verification Form Instructions

Those seeking to run for school board are now required to file a voter registration verification form along with the declaration of candidacy. The form can be obtained through the Oklahoma State Election Board's online portal or at your county election board.



Downloading the Voter Registration Verification Form

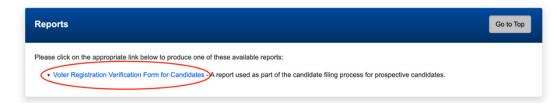
1 Visit the Voter Portal at https://okvoterportal.okelections.us/.



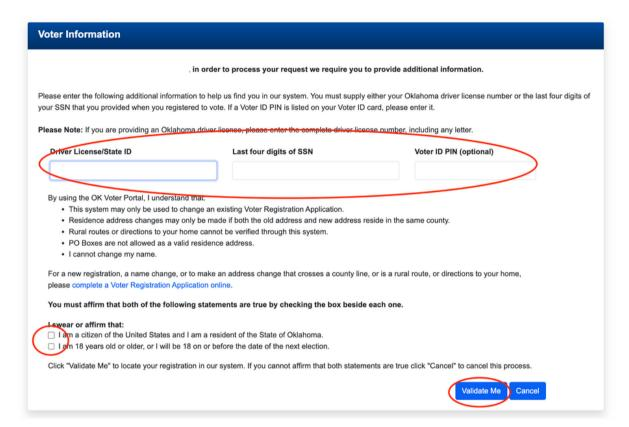
After you log in, click on reports under the voter information section.



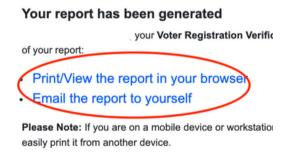
3 Click on the form link.



Enter your driver license or social security information, click the two checkboxes at the bottom and click validate me.



5 Choose your report access option.



- 6 Choose your report access option. (See sample on next page).
- State law does not specify a date/timeline for obtaining the verification form prior to filing for office. However, state election officials recommend obtaining the form as close as possible to the election date.



Voter Registration Verification Form for Candidates

You must include this form with your Declaration of Candidacy. The Secretary of the Election Board can only accept your Declaration if the information contained in this form matches the information provided on your Declaration, and if such Declaration meets all other requirements of state law. 26 O.S. Section 5-111.

Name:	
Voter ID:	County:
Birthdate:	
Registration Date:	
Political Affiliation:	
Residence Address:	Mailing Address:
Precinct Number:	
Districts:	
Congressional:	
State Senate:	
State House:	
County Commissioner:	
School:	
Municipal:	
Technology Center:	
rounding, contain	

If you believe any of the information above is incorrect, please contact your County Election Board Secretary immediately.

This form does not apply to candidates for federal office.

Ok Voter Portal Version: 7.0.0.34 10/04/2023 09:31:19